



FOLDING MACHINE MAKU

## MAKU - motorized series production

The new, versatile motorized folding machine of the MAK-series is perfect for sheet metal processing in small- and medium-sized workshops.



In the standard version the MAKU is equipped with the nano Touch-control – this makes it an extremely versatile machine.



The new, motorized folding machine MAKU of the MAK-series convinces with its robust and stable construction. The "U" in its name was intentionally made and stands for "Universal": this folding machine is designed to meet the demands of sophisticated handicraft businesses. Its flexibility through applications up to 1.5 mm steel is the result of Hans Schröder Maschinenbau's decades of experience in industrial sheet metal folding.

The MAKU offers optimum precision, longevity and stability. It was engineered using extremely rigid machine bodies according to state-of-the art technology.

This versatile machine is a safe investment into motorized sheet metal processing – and in the future of your company. For companies that rely on highest flexibility: Tools can be retrofitted easily at any time. Thanks to its adaptability the MAKU can be applied for thin sheet metal processing.

The path-breaking electronic software control, that already masters radius bending in its standard, can be programmed quickly with no computer skills. Anyone can program with the nano Touch, making it the perfect machine for a wide array of production requirements. The MAKU is the motorized folding machine for increased efficiency in your production.


Standard equipment			
Software control	<ul><li>nanoTouch-control with touchscreen turnable on switch cabinet</li><li>Radius function</li></ul>		
Clamping beam	<ul> <li>45° clamping beam with clearance 65 mm at the rear</li> <li>Drive: middle motor 0.75 kW (converter-controlled, eccentric drive)</li> <li>Clamping beam stroke: 150 mm</li> <li>Clamping pressure adjustment via handwheel (without tools)</li> <li>Clamping beam tools WZS 080: tinsmith blade or optionally sharp nose blade 20°, ca. 700 N/mm², directly screwed to clamping beam</li> </ul>		
Folding beam	<ul> <li>Drive: 1.5 kW (controlled through contactors)</li> <li>Manual adjustment: 30 mm</li> <li>Folding blades 10 mm and 25 mm WZS 100 (from MAKU 3200: 15 mm and 25 mm); 700 N/mm²</li> </ul>		
Bottom beam	- Bottom beam with clearance 54 mm at the rear - Bottom beam blade WZS 270, one-piece, ca. 700 N/mm², at 30 mm step 8 mm, depending on chosen back gauge - without finger grooves - with finger grooves 6 mm or optionally 10 mm		
Others	<ul><li>Foot switch</li><li>Anchor plates incl. dowels</li></ul>		

Special equipment			
Software control	- POS 2000 Professional graphic control on swivelling arm		
Clamping beam	<ul> <li>Multi-stage drive for two different tool heights incl. clamping rail WZS 010, clamping beam rail from standard configuration dropped (only in combination with POS 2000 Professional control)</li> <li>Clamping beam tools: sharp nose blade 20°, tinsmith blade 20°, goat's foot blade 90 mm and 130 mm, radius blades R2 - R5</li> </ul>		
Folding beam	<ul><li>Shifted back incl. cranked folding blades WZS 130</li><li>Manual crowning device, central (not in combination with cranked folding blade)</li></ul>		
Bottom beam	- Bottom beam blade WZS 270 without gradiation with or without finger grooves		
Table and back gauge	<ul> <li>Sheet support table 1,000 mm (without gauge), optionally with steel balls in table</li> <li>Back gauge package: nanoTouch or POS 2000 Professional or</li></ul>		
Safety and Others	<ul> <li>Additional equipment for 2-man-operation</li> <li>Foot switch on rail for lateral movement</li> <li>Guide rail</li> <li>Cutting device for max. sheet thickness 0.8 mm St37</li> </ul>		

# Machine with unprecedented clearances

We offer you maximum clearances in the standard version of the MAKU so that you can bend your daily sheet metal profiles without any problem.





Clearance on the clamping beam

Picture above: trapeziodal sheet Picture below: standing seam

#### Industrialisation of your workshop

With the MAKU you get the know-how from our industrial machines for your workshop. Folding machines from Schröder are extremely long-lasting, low-maintenance and aimed at continuous operation with same high quality. You are able to produce faster and to reduce unit costs. You can not only increase your competitiveness through quick small series production but also thanks to sophisticated single orders in the short-term and with utmost precision.

The MAKU is already very flexible with its standard tools, but there are also more interesting options available: e.g. clamping beam tools such as tinsmith blade, sharp-nose blade, radius blade and different goat's foot blades.

### Option: shifted back folding beam

The shifted back folding beam with a cranked folding blade offers you a lot of new possibilities. Trapezoidal sheets and profiles with standing seams are herewith very easy to bend.

## Conical bending and more back gauge options

The MAKU proves to be extremely variable and flexible already in its standard version. If you want to work even more efficiently, we offer you different back gauge packages. Just let us know and we will find the perfect solution for you requirements.



Picture above: Standard back gauge with retractable support plates. Picture below: Thanks to the new option for conical bending profiles can be connected to each other very easily.

Picture above: Sheet support table with steel balls Picture below: adjustable back gauge fingers for conical bending

We offer you back gauges and different sheet support table options that are perfect for your requirements. The support plates of the back gauge table can be retracted easily by hand. Thus you create more space. Optionally the back gauge table can equipped with steel balls in order to position the sheet more smoothly.

Furthermore, you are able to extend the back gauge with spring fingers. In order to turn the sheet on the table more comfortably we offer you the possibility to lower the back gauge fingers pneumatically.

#### Option: conical bending

The MAKU is also available with a 2 axis back gauge. No matter whether you want to bend parallel or conical! We develop solutions to facilitate your work. So get your MAKU and break new grounds.

## nano Touch

The most clearly laid-out alphanumeric control



Simple symbols and alphanumeric data describes the bending program.

The nano Touch is a modern alphanumeric touch screen control. Self-explanatory and very easy to operate. A path measurement system controls the machine axes, programming from flange to flange. A clearly laid out user interface with easy to understand icons with text and numeric displays eases the operator through his day of running jobs.

Corrections for angle and flange length are entered per part or per bend for even more accuracy control.

The nano Touch is proof positive that sometimes simple is better. Hans Schröder Maschinenbau is setting new control standards for companies needing the advantages of folding as a process, but does not need the sophistication of a high end control system.

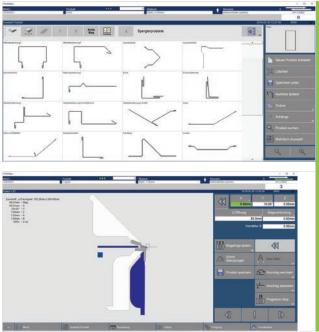


### nano Touch

- Store up to 9,999 programs, each program up to 99 bends
- Icon based programming
- Part corrections per bend, or per program
- Bend list with current bend highlighted
- Piece counter
- Positioning control with monitor turnable on switch cabinet

## POS 2000 Professional

The graphical solution to your complex forming needs.



Graphic control POS 2000 Professional: the result always visible – from the first bending steps up to simulation

With the graphic control POS 2000 Professional you extend your possibilities of the MAKU for industrial sheet metal processing. For parts requiring graphical assistance to program and manipulate through the bending sequence, the POS 2000 Professional provides a visual interface for the operator and programmer. Through it, every step of the bending process is clearly shown. The graphics show the part as it is formed around the tooling and machine. The product is confirmed in a virtual mode prior to putting the sheet on the back gauge table, so the operator can form the part with 100% confidence. Part processing is as simple as following the on screen visual and written queues. From loading the sheet in the proper orientation, through each and every bend, the POS 2000 shows how to progress through each and every step of the part.



### POS 2000 Professional

- Windows 7 operating system
- Unlimited profile storage
- Automatic cutting length calculation
- Unlimited materials library and tool storage
- Accurately scaled virtual bending simulation
- Zoom function
- Optimization of all machine axes

### **Options**

- External programming (POS 2000 Professional PC-Version)
- Remote maintenance

## **Tools**

For every job the right tool – with high-quality tools from Schröder you have lots of possibilities.





Crowning device for folding beam: manual central crowning device (not in combination with cranked folding blades)

Bending up to 110 mm high boxes with the MAKU is simple and easy.  $\,$ 

The tool system WZS 010 for the MAKU ist well established and has already been used for many Schröder machines for a long time. The segmented goat's foot tools enable to bend up to 110 mm high boxes.

Thanks to the quick clamping device from Schröder you can change tools very quickly.

In order to achieve an accurate and constant folding result on the whole working length, it is useful being able to adjust the folding beam. This can be achieved with the central crowning device that you can acquire optionally as manual function.

#### Tool options Bottom beam Blade one-piece Blade one-piece tools with or without finger 8 mm step WZS\* 270 grooves, with or without finger ca. 700 N/mm<sup>2</sup> grooves, ca. 700 N/mm<sup>2</sup> Folding beam Folding blade Folding blade cranked tools (WZS 100) one-piece, (WZS 130) one-piece, WZS 100/130 directly screwed, directly screwed 10/15/20/25 mm, 10/15/20/25 mm, 68 mm high, 88 mm high, ca. 700 N/mm<sup>2</sup> ca. 700 N/mm<sup>2</sup> Clamping beam Sharp -nose blade Tinsmith blade tools one-piece, directly screwed one-piece, WZS 080 20°, R1/R1,5/R3 directly screwed, foot width 36 mm, 20°, R1 or R1,5, ca. 700 N/mm<sup>2</sup> foot width 24 mm, clearance 12 mm, ca. 700 N/mm<sup>2</sup> Clamping beam Tool holder Tinsmith blade tools for for WZS 010 one-piece, 20°, clamping rail R1 or R1,5, WZS 010 foot width 25 mm, clearance 8 mm Sharp-nose blade Radius blade one-piece, 20°, R2/3/4/5 ca. 700 N/mm<sup>2</sup> R1/R1,5/R3; foot width 39 mm, ca. 700 N/mm<sup>2</sup> Goat's foot blade Goat's foot blade 30° sharp, 90 mm high, 30°, R1 or R1,5, foot width 35 mm, 130 mm high, clearance 15 mm, foot width 50 mm, segmented clearance 30 mm, incl. corner parts, segmented ca. 1100 N/mm<sup>2</sup> incl. corner parts, ca. 1100 N/mm<sup>2</sup>

<sup>\*</sup> WZS = Tool system

# Dimensions and technical data

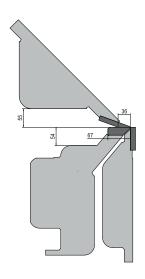


MAKU	2,500 x 2.0	3,200 x 1.5			
Working length (a)	2,520 mm	3,220 mm			
Sheet thickness (400 N/mm²)	2.0 mm	1.5 mm			
Machine length (b)	3,775 mm	4,475 mm			
Length of working area (c)	2,920 mm	3,620 mm			
Machine height (d)	1,255 mm				
Working height (e)	870 mm				
Weight	2,400 kg	2,700 kg			
Machine width					
Without gauge	995 mm				
Sheet support table 1,000 mm	1,970 mm				
Back gauge, motorized 1,000 mm (f)	1,970 mm				
Clamping beam					
Stroke	150 mm				
Drive power	0.75 kW				
Speed	65 mm/sec (85 mm/sec)				
Folding beam					
Adjustment	30 mm				
Drive power	1.5 kW				
Speed	65°/sec (90°/sec)				
Folding beam					
Speed	300 mm/sec				

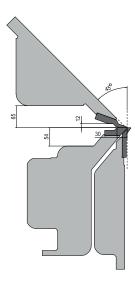
Clamping pressure adjustment of the clamping beam

\*Data specified in brackets relate to the optional equipment.

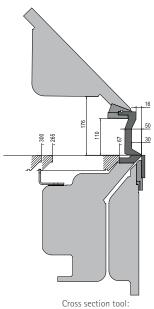
 $\label{eq:All specifications} \textbf{All specifications are considered as a guide only and may be subject to change at any time.}$ 



Cross section tool: Sharp nose blade, Radius 1.0 directly screwed standard folding blade

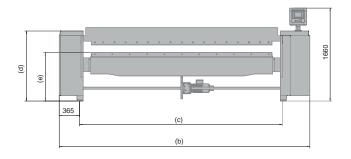


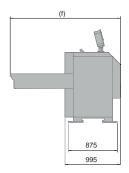
Cross section tool: Tinsmith blade, Radius 1.0 directly screwed, cranked folding blade

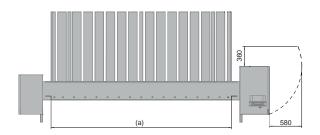


Cross section tool: Goat's foot blade: 130 mm and crowning device

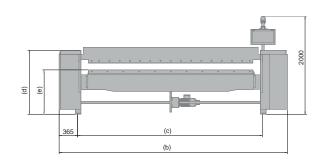
### Dimensions: MAKU with nanoTouch control

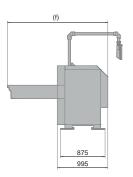


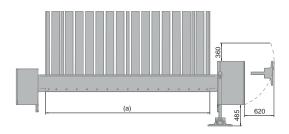




### Dimensions: MAKU with POS 2000 Professional control







All dimensions in mm

Standard colour: RAL 7035 light grey, RAL 5003 sapphire blue. Special painting at an extra charge.



The Schröder Group consists of Hans Schröder Maschinenbau GmbH, which is located in Wessobrunn, Germany, and SCHRÖDER-FASTI Technologie GmbH, which is located in Wermelskirchen, Germany.

Founded in 1949, Hans Schröder Maschinenbau GmbH unifies traditional and modern approaches in machine building: Successfully managed as a quality and customer-oriented, family-owned company, Hans Schröder Maschinenbau is specialized in the development of modern machine concepts for bending and cutting sheet metal.

The successful integration of the Fasti Company in 2006 and its worldwide presence make the Schröder Group one of today's leading providers of machines for bending, cutting, beading, flanging, and circular bending all types of sheet metal. The company's precision machines range from proven solutions for craftsmen to innovative, high-performance machines for automatic industrial production processes. Overall, the Schröder Group currently employs more than 270 people at various locations at home and abroad.

All information provided as a guide only and may be subject to change at all times.

HSM 200225EN

Hans Schröder Maschinenbau GmbH
Feuchten 2 | 82405 Wessobrunn-Forst | Germany
T +49 8809 9220-0 | F +49 8809 9220-700
E info@schroedergroup.eu
www.schroedergroup.eu

